Treasurer's Report



Arleen Elseroad May 4, 2016

July 1, 2015 to June 30, 2015

- Starting Balance:
- Total Income
- Total Expenses
- Closing Balance
- Net for the year

\$ 48,194.89

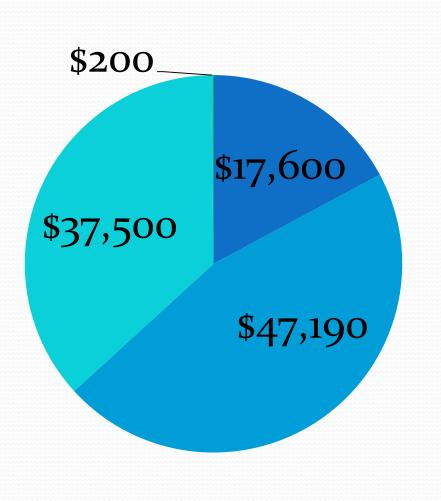
\$102,490.00

\$109,037.00

\$ 41,647.70

\$ -6,547.19

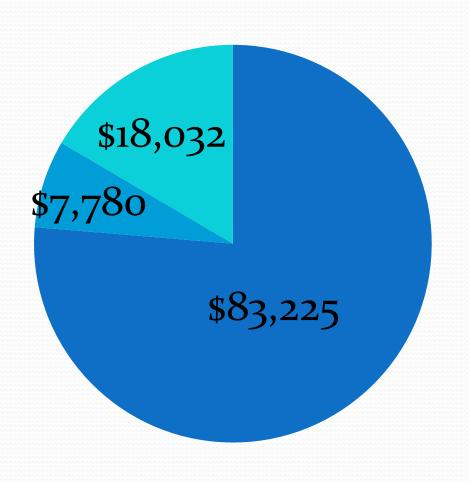
2014-15 Income



- Institutional Memebers
- Conference RegistrationFees
- Conference -Vendor
- Workshop Income

Total \$102,490

2014-15 Expenses



- Conference Expenses
- Regional Workshop Expenses
- Executive Board

Total \$109,037

July 1, 2015 – April 25, 2016

- Starting Balance:
- Total Projected Income
- Total Projected Expenses
- Current Assets

- \$ 41,647.70
- \$ 123,715.00
- \$ 106,684.00
- \$ 91,487.64

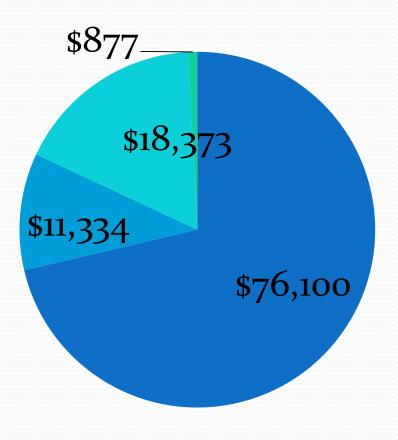
2015-16 Projected Income



- Institutional Memebers
- Conference -Registration Fees
- Conference -Vendor
- Workshop Income

Total \$123,715

2105-16 Projected Expenses



- Conference Expenses
- Workshop Expenses
- **Executive Board**
- PayPal Service Charges

Total \$106,684

Questions

